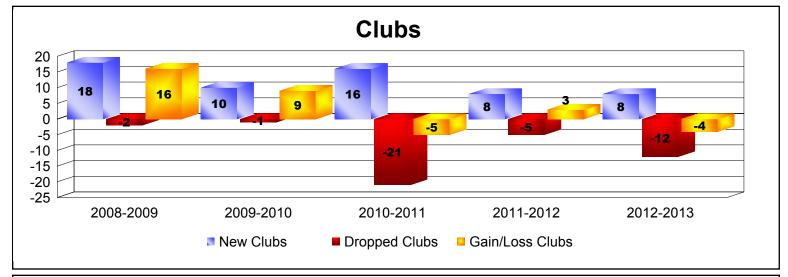
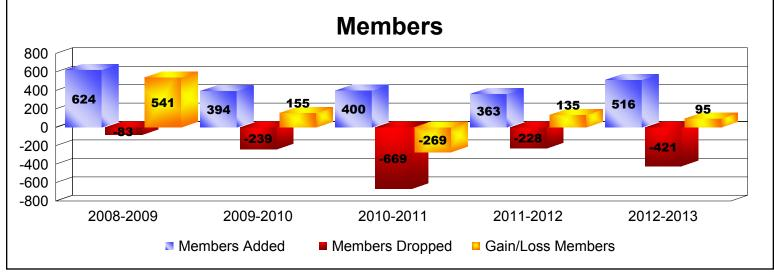
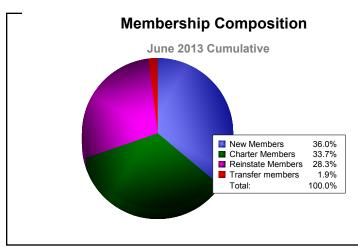
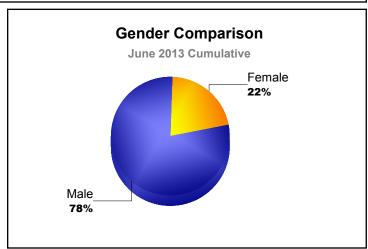
District 315B3 As of June 2013 Cumulative

Year	New Clubs	Dropped Clubs	Gain/ Loss Clubs	New Members	Charter Members	Reinstate Members	Transfer Members	Total Member Added	Total Members Dropped	Gain/ Loss Members
2008-2009	18	-2	16	54	420	137	13	624	-83	541
2009-2010	10	-1	9	127	200	0	67	394	-239	155
2010-2011	16	-21	-5	58	325	1	16	400	-669	-269
2011-2012	8	-5	3	107	178	74	4	363	-228	135
2012-2013	8	-12	-4	186	174	146	10	516	-421	95
Average	12	-8	4	106	259	72	22	459	-328	131









MBR0065 Page 1 of 1 9/12/2013 11:19:20AM